Setting Standards in Safety and Dependability since 1936.



Our leading brand best seller is the delivery Nozzle with its increased Hose Flexibility and Freedom of Movement

- The leading choice for light product, high volume deliveries.
- Reduced pressure drop allows for faster pumping speeds.
- Prevent closing shock to prolong truck equipment life.
- Feature leak-proof filling and no-drip operation.
- Original ball valve design and deadbolt locking handle.
- Advanced ball bearing design allows for easy rotation at all operating pressures.
- Teflon high recovery seal and shielded bearings for optimum field performance.
- No nipple required to attach hose with male style swivels.
- Lightweight aluminum and zinc construction.
- Wide variety of liquid product use.

Materials

- Aluminum body.
- Hard chrome plated brass ball valve.
- Teflon ball seat.
- Delrin ball follower.
- Aluminum and zinc swivel body.
- Teflon swivel seal.
- Viton seals.

Options

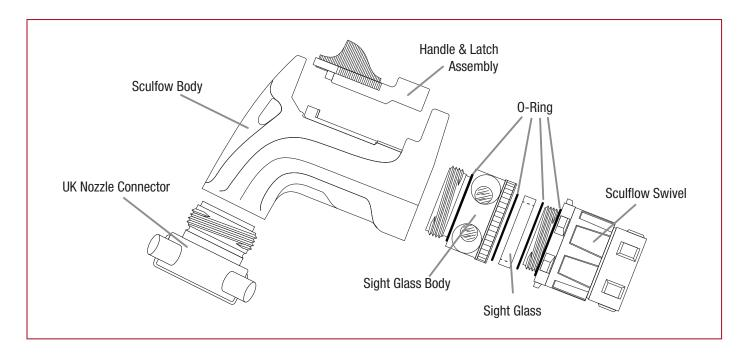
- Without swivel.
- Sightglass.
- Special chemicals.
 Consult Scully for part numbers.

Flow Rates

• Used for deliveries up to 460 L.P.M.

Sculflow® Nozzle Ordering Information

Description Part #
Sculflow Nozzle with Brass Swivel Outlet 094000001



Sculflow® Nozzle Replacement Parts

Only genuine Scully replacement parts will ensure proper operation and prevent liabilities associated with spills.

operation and prevent habilities associated with spins.	
Description	Part #
Sight Glass - <i>photo A</i>	05421
Nozzle Connector, Nut- <i>photo B</i>	36193
Nozzle Connector, Spud- <i>photo C</i>	36194
O-Rings for Nozzle Connector- photo D	92003
Sculflow Swivel- <i>photo E</i>	05900
Kit Handle & Latch Assembly (Qty.5)- <i>photo F</i>	11603
Nozzle Rebuild Kit- <i>photo G</i>	05416
Handle Upgrade Kit- <i>photo H</i>	11604
Seal Kit, no swivel parts- <i>photo I</i>	05415
Seal kit, to repair two swivels for Sculflow Nozzle- <i>photo J</i>	05859

Note: Latch Replacement parts for Sculflow Standard and Com Nozzles pre 1981 are available. Contact Scully for details.



05421 Sight Glass- A



36193 Nozzle Connector, Nut- **B**



36194 Nozzle Connector, Spud- **C**



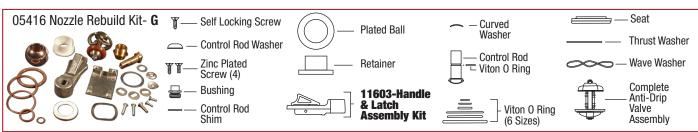
92003 Nozzle Connector, O-Ring- **D**

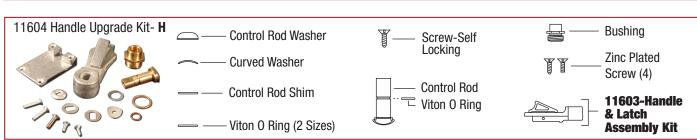


05900 Sculflow Swivel- **E**



11603 Handle & Latch Assembly Kit- **F**









Copyright © 2016 Scully Signal Company. Dynacheck, Dynamic Self-Checking, Dynamic Self-Testing, Faylsafe, Golden Gallon, IntelliCheck, Intellitrol, Mark IV, Sculclamp, Sculflow, Sculmatic, Twis-Lok, Unifil, Ventafil, Ventalarm, V.I.P. and Whistler are registered trademarksof Scully Signal Company. All Rights Reserved. Specifications are subject to change without notice.

61716 Rev A September 2016

