

Flowserve Solenoid Valves

Namur, Remote and Banjo Mounted Designs for Precision Control





Flowserve® - Solutions to Keep You Flowing

Flowserve is one of the world's leading providers of fluid motion and control products and services. Globally, we produce engineered and industrial pumps, valves, seals, systems and automation equipment, and provide a range of related flow management services. Our solutions move even the most volatile and corrosive fluids safely and securely through some of the most extreme temperatures, terrain and challenging operating environments on the planet. Flowserve products and services are specified for use in a vast range of industries, including oil and gas, chemical, power generation and various general industries.



Flowserve Solenoid Valves

Flowserve offers a comprehensive suite of highly engineered valves, actuators, switchboxes, positioners and solenoid solutions that meet your exacting needs. Our solenoid valves allow reliable operation of pneumatically controlled valves and provide critical plant control in a variety of automated process industry applications. Solenoid valves are an essential part of any pneumatic actuated or control valve package offering remote operation, improved reliability and longer service life.


Available in a range of design configurations to meet specific application needs, Flowserve solenoid valves can be Namur (Direct) mounted onto compact actuators, Remote mounted for control valves and panels or screwed directly to the actuator air supply using a Banjo mounted design. Combined with a suitable coil to meet voltage and safety requirements, Flowserve solenoid valves ensure safe, reliable and precise actuator operation.

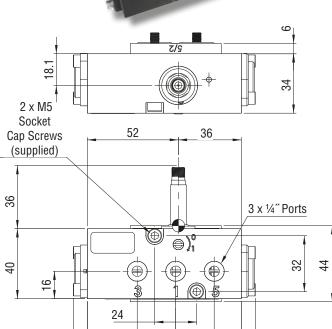
Key Benefits

- Reduced costs at the asset level through prolonged service life delivered by cost competitive Flowserve package solutions.
- Improved process integrity and safer working environment when used in combination with a comprehensive range of ATEX, IECEx, NEMA, FM and CSA certified solenoid coils. NEPSI and GOST approved products are available on request.
- Simplified and convenient procurement through availability of a comprehensive suite of Flowserve custom-engineered valves, actuators, switch boxes, positioners and solenoid valves.



ARF Series, 1/4", 3/2 or 5/2 way NAMUR Mounted Solenoid Valve





Description

Solenoid valve designed for direct mounting onto 1/4 turn pneumatically operated valve actuators meeting 'NAMUR' standard fixing dimensions.

Hazardous area approved pilot operators, Ex nA, Ex mb, Ex db mb and Ex ia,

NEMA 4X, NEMA 4X, 7C, 7D & 9 are available with various international approvals – ATEX, IECEX, FM, CSA.

Features

- · Screwdriver override as standard
- Cv = 1.0
- Change-over plate that allows the valve to be converted from 3/2 to 5/2 function quickly and easily for spring return and double acting actuators
- In the 3/2 position, a feature of the valve allows a proportion of clean air exhausting from the actuator to be fed back into the spring chamber, Integrated Exhaust to Spring (ETS)

Valve Specifications

| Port Connection Size | 1/4" |
|---|-------------|
| Working Pressure | 3 to 10 bar |
| Cv Factor | 1.0 |
| Flow Rate (at 6 bar with 1 bar pressure drop) | 1000 l/min |
| Maximum Ambient Temperature | +80°C |
| Minimum Working Temperature | -20 °C |

Materials of Construction

Body Black Anodised Aluminium

Spool Hard Anodised Aluminium PTFE Impreg-

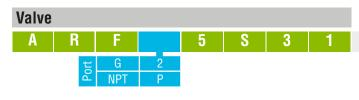
nated

Spacers Glass Filled Acetal

SealsNitrileSpringSteel AlloyMounting ScrewsStainless Steel

Change Over Plate and End Caps Nylon 66 30% Glass Filled

Gasket Nitrile



22

50.5

22

37.5

8

Example Valve and Coil Selection

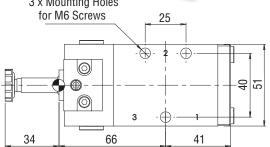
ARFP5S3A-X0DB0F1

Namur Valve NPT 1/4 NEMA 4X, 7C, 7D & 9 coil FM + CSA approved 24 V DC Flying lead (24", standard)



AEF Series, 1/4", 3/2 way Remote Mounted Solenoid Valve





3 x 1/s" External Ports 3 x 1/s" External Ports 50 25 28

Description

Aluminium 5 port 3 or 2 position, pilot operated solenoid valve. Hazardous area approved pilot operators, Ex nA, Ex mb, Ex db mb and Ex ia, NEMA 4X, NEMA 4X, 7C, 7D & 9 are available with various international approvals – ATEX, IECEx, FM, CSA.

Features

Spring

- · External or internal pilot air connection
- Single coil spring return function or double coil stay put function
- · Convenient fixing holes to enable bracket mounting
- · Pilot exhaust dust caps fitted as standard
- Interchangeable CNOMO interface coil units, including hazardous area options and screw driver manual override as standard.
- SIL2 on energising, SIL3 on de-energising when used in 3/2 mode

| Valve Specifications | |
|---|-------------|
| Port Connection Size | 1/4" |
| Working Pressure Internal Pilot Version | 3 to 10 bar |
| Working Pressure External Pilot Version | 3 to 10 bar |
| Cv Factor | 1.2 |
| Flow Rate (at 6 bar with 1 bar pressure drop) | 1246 I/min |
| Maximum Ambient Temperature | −80 °C |
| Minimum Working Temperature | -20 °C |

Materials of Construction

Body and End Caps

Spool

Hard Anodised Aluminium PTFE Impregnated

Jet

Brass

Spacers

Glass Filled Acetal

Seals

Nitrile (Alternative Seals Available)

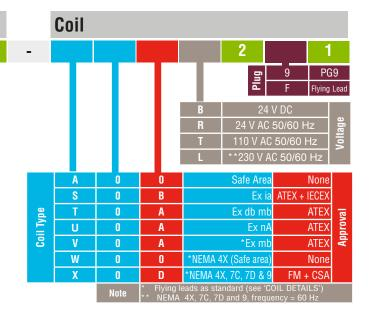
Steel Alloy

| Valve |) | | | | | | |
|-------|------|-----|---|---|---|---|---|
| Α | E | F | | 3 | 1 | 3 | 1 |
| | Port | G | 2 | | | | |
| | Po | NPT | P | | | | |


Example Valve and Coil Selection

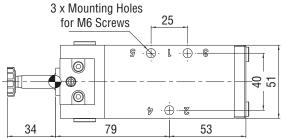
AEF2313 1-X0DB2F1

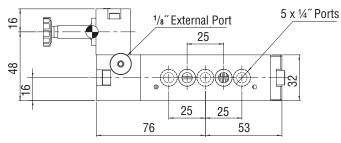
Remote 3/2 Way Valve G 1/4 NEMA 4X, 7C, 7D & 9 coil FM + CSA approved 24 V DC Flying lead (24", standard)



AEF Series, 1/4", 5/2 or 5/3 way Remote Mounted Solenoid Valve







Description

Aluminium 5 port 3 or 2 position, pilot operated solenoid valve. Hazardous area approved pilot operators, Ex nA, Ex mb, Ex db mb and Ex ia, NEMA 4X, NEMA 4X, 7C, 7D & 9 are available with various international approvals – ATEX, IECEx, FM, CSA.

Features

- · External or internal pilot air connection
- Single coil spring return function or double coil stay put function
- · Convenient fixing holes to enable bracket mounting
- · Pilot exhaust dust caps fitted as standard
- Interchangeable CNOMO interface coil units, including hazardous area options and screw driver manual override as standard.
- · SIL2 on energising, SIL3 on de-energising when used in 3/2 mode

Valve Specifications

| Port Connection Size | 1/4" |
|---|-------------|
| Working Pressure Internal Pilot Version | 3 to 10 bar |
| Working Pressure External Pilot Version | 3 to 10 bar |
| Minimum External Pilot Pressure | 3 bar |
| Cv Factor | 1.2 |
| Flow Rate (at 6 bar with 1 bar pressure drop) | 1246 I/min |
| Maximum Ambient Temperature | −80 °C |
| Minimum Working Temperature | -20 °C |

Materials of Construction

Body and End Caps Black Anodised Aluminium

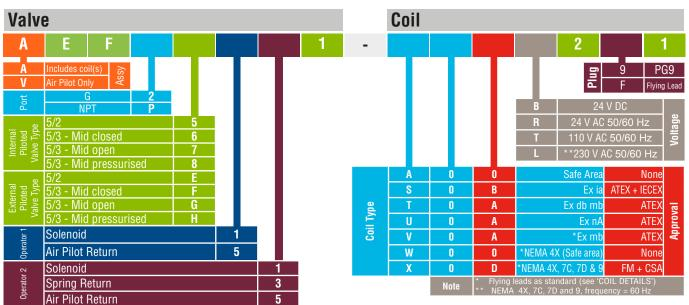
Spool Hard Anodised Aluminium PTFE Impregnated

Brass

Spacers Glass Filled Acetal

Seals Nitrile (Alternative Seals Available)

Spring Steel Alloy

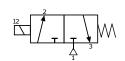


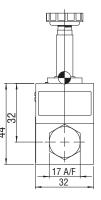
Jet



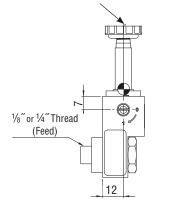
ADF Series, 1/8" & 1/4", 3/2 way Banjo Mounted Solenoid Valve

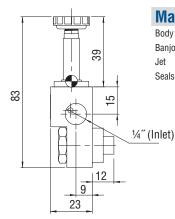






Port 3 (Exhaust) via M5 thread in top of Stem





Description

Aluminium 3 port 2 position direct acting, compact solenoid valve designed for direct banjo bolt mounting onto $\frac{1}{4}$ turn pneumatically operated valve actuators.

Features

- Convenient single ¹/₈" or ¹/₄" Banjo bolt connection
- · Compact design to suit small actuators
- ¼"BSP mains air connection and M5 exhaust
- · Screwdriver manual override standard

Valve Specifications

Inlet Port Connection Size

Outlet Port Connection Size

Exhaust Port Connection Size

Working Pressure

O to 10 bar

Cv Factor

Flow Rate (at 6 bar with 1 bar pressure drop)

Maximum Ambient Temperature

Minimum Working Temperature

14"

Mos May Banjo Bolt

Mos Oto 10 bar

0.06

62 l/min

+80 °C

Minimum Working Temperature

-20 °C

Materials of Construction

Body Black Anodised Aluminium
Banjo Bolt Brass Nickel Plated
Jet Black Anodised Aluminium
Seals Nitrile & Viton

Valve

A D F 3 S 3 1

G 2

NPT P

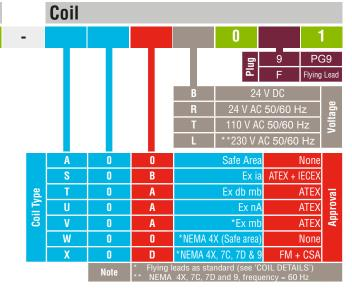
G 1

NPT P

Example Valve and Coil Selection

ADF23S31-X0YB0F1

Banjo 3/2 Way Valve G ¼ NEMA 4X, 7C, 7D & 9 coil CSA approved 24 V DC Flying lead (24", standard)

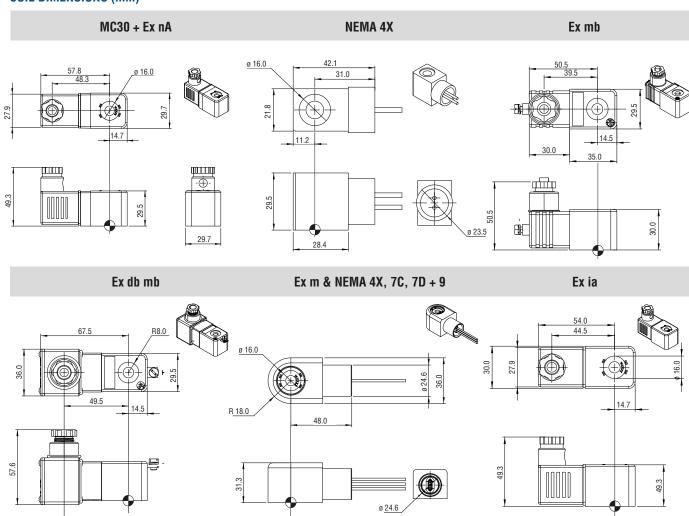


Coils

COIL DETAILS

| Coil Type | MC30 | NEMA 4X | Ex nA IIC T5 Gc | Ex mb T4, T5 | Ex db mb IIC T4, T5 | Ex m T4 | Ex ia IIC T6 Ga |
|--------------------------|---------------|-------------------------------|----------------------------|------------------------------------|------------------------------------|-------------------------------|--|
| Area Class | Safe Area | Safe Area | ATEX Zone 2 | ATEX Zones 1 & 2 | ATEX Zones 1 & 2 | FM/CSA CL1 Zone 1 | IECEx/ATEX Zone 0,1 & 2 |
| Area Category | N/A | N/A | Cat 3 GD | Cat 2 GD | Cat 2 GD | CL1; Div 1 & 2 Gr A,B,C,D | Cat 1 GD |
| Ingress Protection | IP65 | NEMA 4X | IP65 | IP65 | IP66 | Nema 4, 4X,7C,7D & 9 | IP65 |
| Power Consumption DC | 2.0 | 4.8 | 2.1 | 3.0 (T5) 3.8 (T4) | 3.0 (T5) 3.8 (T4) | 4.5 | 21.6-28.0 volts DC min 37mA switch on current |
| Power Consumption AC V/A | 5.0 | 8.5 | 4.0 (50 Hz) 3.1 (60 Hz) | 3.2 (50Hz) (T5) 2.7 (60Hz) (T5) | 3.2 (50Hz) (T5) 2.7 (60Hz) (T5) | 6.9 | |
| Cable Entry | PG.9 | ½″NPT with 24″ Flying Lead | PG.9 | Flying Lead (3m) | PG.9 | ½″NPT with 24″ Flying Lead | PG.9 |
| Ambient Temperature | -20 to +80 °C | -20 to +60 °C | -20 to +50 °C | -20 to +65 °C | -50 to +50 °C | -20 to +60 °C | -40 to +50 °C |
| Magnetic Wire Class | Н | Н | Н | Н | Н | Н | Н |

COIL DIMENSIONS (mm)







Your Contact:



FCD FCENBR0010-00 A4 02/17 Printed in USA.

Flowserve Corporation has established industry leadership in the design and manufacture of its products. When properly selected, this Flowserve product is designed to perform its intended function safely during its useful life. However, the purchaser or user of Flowserve products should be aware that Flowserve products might be used in numerous applications under a wide variety of industrial service conditions. Although Flowserve can (and often does) provide general guidelines, it cannot provide specific data and warnings for all possible applications. The purchaser/user must therefore assume the ultimate responsibility for the proper sizing and selection, installation, operation, and maintenance of Flowserve products. The purchaser/user should read and understand the Installation Operation Maintenance (IOM) instructions included with the product, and train its employees and contractors in the safe use of Flowserve products in connection with the specific application.

While the information and specifications contained in this literature are believed to be accurate, they are supplied for informative purposes only and should not be considered certified or as a guarantee of satisfactory results by reliance thereon. Nothing contained herein is to be construed as a warranty or guarantee, express or implied, regarding any matter with respect to this product. Because Flowserve is continually improving and upgrading its product design, the specifications, dimensions and information contained herein are subject to change without notice. Should any question arise concerning these provisions, the purchaser/user should contact Flowserve Corporation at any one of its worldwide operations or offices.

© 2017 Flowserve Corporation, Irving, Texas, USA. Flowserve is a registered trademark of Flowserve Corporation.

Flowserve Flow Control GmbH

Rudolf-Plank Strasse 2 D-76275 Ettlingen Germany

Tel: +49 (0) 7243 103 0 Fax: +49 (0) 7243 103 222 E-mail: argus@flowserve.com

Flowserve Flow Control Benelux

Rechtzaad 17 4703 RC Roosendaal The Netherlands Tel: +31 (0) 30 6771946 Fax: +27 (0) 30 6772471 E-mail: fcbinfo@flowserve.com

Flowserve Spa

Via Prealpi, 30 20032 Cormano (Milano) Italy Tel: +39 (0) 2 663 251

Fax: +39 (0) 2 615 18 63 E-mail: infoitaly@flowserve.com

Flowserve Essen GmbH

Schederhofstr. 71 45145 Essen Germany Phone: +49 201 8919 5 Fax: +49 201 8919 662

Flowserve Flow Control (UK) Ltd.

Burrell Road Haywards Heath West Sussex, United Kingdom RH16 1TL Phone: +44 1444 314400 Fax: +44 1444 314401

Flowserve Suzhou Operations

49 Weixin Road, Suzhou Industrial Park Suzhou 215122 Jiangsu Province, China Fax: 86-512-62888737 Tel: 86-512-62888790

Flowserve Corporation

Flow Control Division 1978 Foreman Drive Cookeville, Tennessee 38501, USA Phone: +931 432 4021 Fax: +931 432 5518

Flowserve Corporation

14219 Westfair West Drive Houston, TX 77041, USA Tel: +1 281 671 9209 Fax: +1 281 671 9268 E-mail: pmvsales@flowserve.com

Flowserve Corporation

Flow Control Division 1350 N. Mt. Springs Parkway Springville, UT 84663, USA Phone: 801-489-8611 Fax: 801-489-3719

Flowserve banded solenoids can only be purchased through Flowserve associate companies. Details can be found on:

www.flowserve.com