Baumann™ 24000C Carbon Steel Little Scotty™ Control Valve

Baumann Little Scotty industrial control valves are intended for general utility service in pressure, flow, and temperature control applications. This compact carbon steel control valve is positioned to take advantage of the trend toward industrial grade requirements spanning general utility and special applications. These control valves exhibit low hysteresis and deadband, good control characteristics, tight shutoff, rugged construction, high performance packing, and easy maintainability. These attributes translate into reduced maintenance costs, reduced process variability, and increased process availability, resulting in lower long-term operating costs.



- Compact and light weight design reduces installed piping costs
- ASME and EN end connections are available to meet your piping standards
- High quality type 316 austenitic stainless steel trim materials
- 416 stainless steel trim available
- Dual plug and stem guiding provides increased stability during plug travel
- Multiple trim capacity reductions available to meet changing process requirements



24000C Control Valve with Baumann 32 Actuator



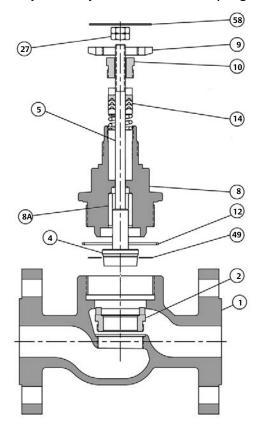
24000C Control Valve with Baumann 32 Actuator and Fisher 3661 I/P Positioner

■ Fisher™ FIELDVUE™ digital valve controller available for remote calibration and diagnostics in facilities using the PlantWeb™ architecture





Figure 1. Baumann 24000C Valve Body Assembly with Standard PTFE Spring-Loaded Packing



E1239-1

Table 1. Materials of Construction

	e 1. Materials of Co				
Key No.	Description		Material		
1	Valve Body		Carbon Steel		
2	Coat Ding	Standard	ASTM A276 S31600 / S31603 Dual Certified		
2	Seat Ring	Optional	ASTM A582 S41600 Condition T		
	Plug (Metal Seat) Cv <	Standard	ASME SA479 S21800 Annealed		
	2.5	Optional	ASTM A582 S41600 Condition T		
4	Plug (Metal Seat) Cv >	Standard	ASTM A276 S31600 / S31603 Dual Certified		
	4.0	Optional	ASTM A582 S41600 Condition T		
	Plug (Soft Seat)		ASTM A276 S31600 / S31603 with PTFE (Polytetrafluoroethylene) Insert		
5	Stem		ASTM A276 S31600 Condition A		
8	Bonnet		Carbon Steel		
8A	Bonnet Bushing		ASTM A276 S44004, HT 56-60 HRC or ASTM A311 Class B Stressproof 62-65 HRC		
9	Drive Nut (Yoke)		\$30400		
10	Packing Follower		ASTM A276 S31600 / S31603 Dual Certified		
12	O-Ring		FKM (Fluorocarbon)		
1.4	De aldo o	Standard	Refer to figure 2, table 2, shown below		
14	Packing	Optional	Refer to figure 3, table 3, shown below		
27	Locknuts		Stainless Steel		
40	Rady Casket	Standard	Annealed Soft Copper		
49	Body Gasket	Optional	Graphite Grade GHR with stainless steel Insert		
58	Travel Indicator	•	ASME SA240 S30400		

Figure 2. Standard Spring Loaded PTFE V-Ring Packing Kit

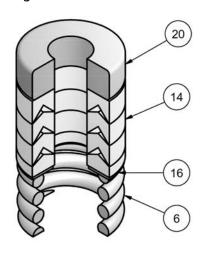
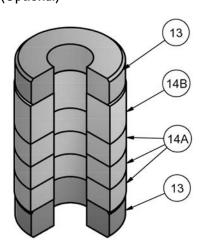


Table 2. Standard Spring Loaded PTFE V-Ring Packing Kit

Key No.	Description	Material
6	Spring	ASTM A313 S30200
14 Packing Set		PTFE (Polytetrafluoroethylene)/ 25% carbon filled PTFE
16	Washer	ASME SA240 S31600
20	Spacer	J-2000 (filled Polytetrafluoroethylene)

Figure 3. Molded Graphite (Flexible Graphite) Packing Kit (Optional)



E1241

Table 3. Molded Graphite (Flexible Graphite)
Packing Kit (Optional)

Key No.	Description	Material		
13	Bushings	Carbon-Graphite		
14A	Packing Rings	Graphite		
14B Packing Ring		Graphite		

Table 1. Cv Values at 100% Plug Opening (Kv = $0.86 \times \text{Cv}$)⁽¹⁾

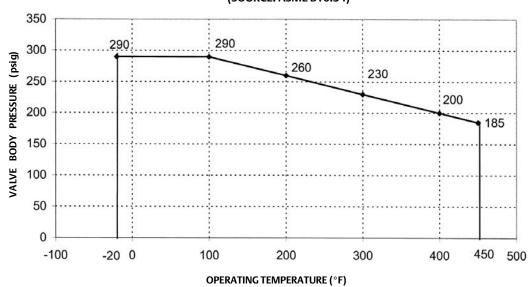
Table 1. Cv values at 100% Plug Opening (Kv = 0.86 x Cv)(*)									
VALVE SIZE	ORIFICE	PLUG TRAVEL	PLUG SERIES						
VALVE SIZE	DIAMETER		102	577	548 588	677	648 688		
NPS	inch	inch	Cv	Cv	Cv	Cv	Cv		
	0.25	0.50	0.02, 0.05, 0.10, 0.20		0.20, 0.50, 1.0		0.50, 1.0		
1/2	0.375	0.50		1.0, 1.5, 2.5	1.5, 2.5	0.10, 0.20, 0.50, 1.0, 2.5	1.5, 2.5		
	0.8125	0.50		4, 6	4, 7.7	5	4, 6		
	0.25	0.50	0.02, 0.05, 0.10, 0.20		0.20, 0.50, 1.0		0.5, 1.0		
3/4	0.375	0.50		1.0, 1.5, 2.5	1.5, 2.5	0.10, 0.20, 0.50, 1.0, 2.5	1.5, 2.5		
	0.8125	0.5		4, 7.5	4, 10.1	5	4, 8		
	0.25	0.50	0.02, 0.05, 0.10, 0.20		0.20, 0.50, 1.0		0.5, 1.0		
1	0.375	0.50		1.0, 1.5, 2.5	1.5, 2.5	0.10, 0.20, 0.5, 1.0, 2.5	1.5, 2.5		
	0.8125	0.5		4, 8.5	4, 10.1	5	4, 9		
	1.0625	0.5		13	13.6		13		
1.1/2	1.25	0.75		20	10, 20	20	10, 20		
1-1/2	1.5	0.75		10, 17, 28	10, 17, 32.9	10, 17	10, 17, 28		
2	1.5	0.75		10, 17, 28	10, 17, 32.9	10, 17	10, 17, 28		
2	2.0	0.75		30	30, 52.9	30, 50	30, 50		
1. See <u>Fisher Catalog</u>	1. See Fisher Catalog 12 for a full range of flow and sizing information.								

Table 4. Technical Specifications

VALVE TYPE	EN	ASME	
NOMINAL SIZE	DN 15, 20, 25, 40, and 50	NPS 1/2, 3/4, 1, 1-1/2, and 2	
END CONNECTIONS	Mates with PN 10-40 Flanges per EN 1092-1	Mates with ASME CL150 RF Flanges per ASME B16.5	
PRESSURE RATING	PN 40 per EN 1092-2	ASME CL150 per ASME B16.34	
SEAT PLUG SEALING	Metal-to-Metal or PTFE Soft Seat	Metal-to-Metal or PTFE Soft Seat	
FLANGE FINISH	EN 500 to 300 Ra circular lay	ASME 250 to 125 Ra circular lay	
FACE-TO-FACE DIMENSIONS	Consistent with EN 558-1	Consistent with EN 588-2 (same as ISA S75.03)	
CHARACTERISTIC	Equal Percentage or Linear	Equal Percentage or Linear	
TEMPERATURE LIMITS	-29°C to 232°C (-20°F to 450°F)	-29°C to 232°C (-20°F to 450°F)	
ACTUATOR	See Baumann 16, 32, 54, and 70 Pneumatic Actuators Bulletin (D104175X012)		

Figure 4. Baumann Pressure-Temperature Ratings





PRESSURE-TEMPERATURE RATINGS EN PN10-40 FLANGED VALVES (SOURCE: EN 1092, MATERIAL GROUP 3E0, GP240GH -EN 10213-2 1.0619)

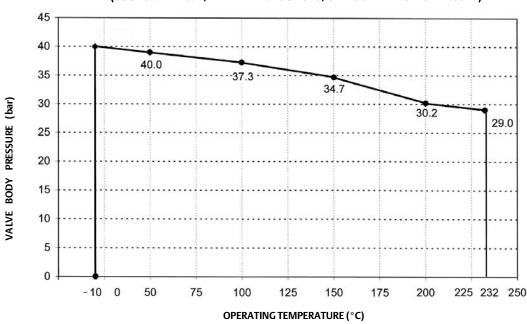


Table 5. Valve Dimensions

VALVE SIZE		A FACE-TO-FACE				B BONNET	
EN	ASME	EN 10-40		CL150		B BOINNET	
DN	NPS	mm	in	mm	in	in	mm
15	1/2	130	5.1	184	7.25	3.2	80
20	3/4	150	5.9	184	7.25	3.2	80
25	1	160	6.3	184	7.25	3.3	83
40	1-1/2	200	7.9	222	8.75	3.9	99
50	2	230	9.1	254	10.00	4.2	107

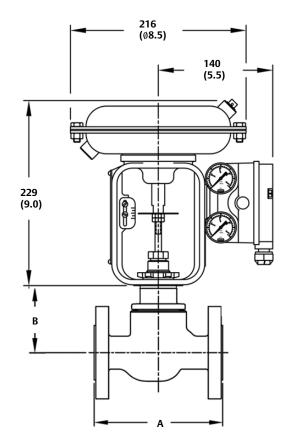
Table 6. Valve Assembly Weights

VALV	E SIZE	· WEIGHTS		
EN	ASME			
DN	NPS	kg	lb	
15	1/2	3.9	9	
20	3/4	4.8	11	
25	1	6.4	14	
40	1-1/2	10	22	
50	2	15	33	

Table 7. Actuator Weights

ACTUATOR TYPE	WEIGHTS		
ACTUATOR TIPE	kg	lb	
MV1020	10	22	
VA1020	13.6	30	
SVX24-MFT	Reference Baumann bulletin 52.1:SVACT		
SVK24-MFT	(<u>D10416</u>		

Figure 5. Dimensional Drawing



24000C WITH BAUMANN 32 ACTUATOR AND FISHER 3660/3661 POSITIONER

Note: Actuator removal requires 115 mm (4.5 inches) vertical clearance.

E1244

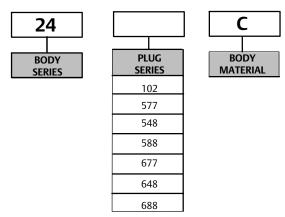
Table 8. Electric Actuators

Actuator Type
CML-250
CML-750
SVX24-MFT
SVK24-MFT

Table 9. 24000C Valve Model Numbering System

Model Plug Series		Characteristic Seat Leakage		Valve Body Material		
	102	Linear / Metal Seat	IV		Carbon Steel	
	577	Equal % / PTFE Seat	VI			
	548	Equal % / Metal Seat (S41600)	IV	С		
24	588	Equal % / Metal Seat (S31600)	IV			
	677	Linear / PTFE Seat	VI			
	648	Linear / Metal Seat (S41600)	IV			
	688	Linear / Metal Seat (S41600)	IV			

Figure 6. 24000C Valve Model Nameplate Example



August 2018

Neither Emerson, Emerson Automation Solutions, nor any of their affiliated entities assumes responsibility for the selection, use or maintenance of any product. Responsibility for proper selection, use, and maintenance of any product remains solely with the purchaser and end user.

Baumann, Little Scotty, Fisher, FIELDVUE, PlantWeb, and ENVIRO-SEAL are marks owned by one of the companies in the Emerson Automation Solutions business unit of Emerson Electric Co. Emerson Automation Solutions, Emerson, and the Emerson logo are trademarks and service marks of Emerson Electric Co. All other marks are the property of their respective owners.

The contents of this publication are presented for informational purposes only, and while every effort has been made to ensure their accuracy, they are not to be construed as warranties or guarantees, express or implied, regarding the products or services described herein or their use or applicability. All sales are governed by our terms and conditions, which are available upon request. We reserve the right to modify or improve the designs or specifications of such products at any time without notice.

Emerson Automation Solutions Marshalltown, Iowa 50158 USA Sorocaba, 18087 Brazil Cernay, 68700 France Dubai, United Arab Emirates Singapore 128461 Singapore

www.Fisher.com

