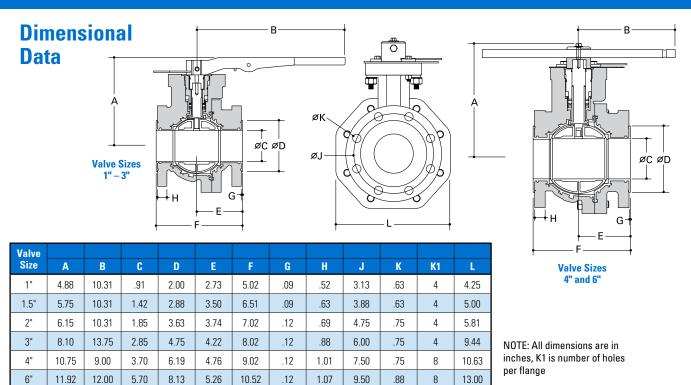
# NIBCO SURE SEAL

## FULL PORT LINED BALL VALVES

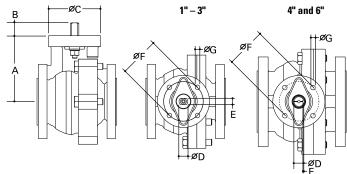


NIBCO offers a comprehensive selection of full port lined ball valves for industrial and commercial applications that are available in a broad range of materials, sizes, and pressures. Manufactured with the latest computer-aided production methods and molding technology, Sure Seal® valves will exceed your application expectations and, like all NIBCO products, guarantee superior quality, performance, and service.





## **Actuator Mounting Dimensions**



Valve	ISO							
Size	Flange	Α	В	C	D	Е	F	G
1"	F07	3.69	1.13	3.56	.750	.500	2.76	.35
1.5"	F07	4.56	1.13	4.00	.750	.500	2.76	.35
2"	F07	4.97	1.13	4.00	.750	.500	2.76	.38
3"	F10	6.68	1.31	5.25	.875	.625	4.02	.44
4"	F10	8.48	.81	5.25	1.125	.125	4.02	.44
6"	F12	9.66	.81	6.00	1.125	.125	4.92	.56

**ACCESSORIES** 

Positioner

ΕP

PS

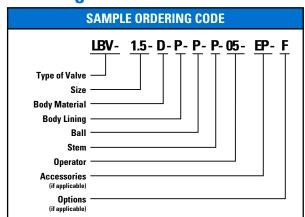
Pneumatic Positioner

**Proximity Switch Box** 

Micro Limit Switches

Electro Pneumatic

## **Ordering Information**



#### SIZE **BODY MATERIAL** 1" D A395 Ductile Iron 1.5" · UNS F32800, ASTM A395, 2" ASME SA395 3" S CF8M Stainless Steel 4" · UNS J92900. ASTM A351.

ASME SA351

#### BALL

- **PFA Lined** Carbon Steel
- PFA Lined 316 Stainless Steel

#### **STEM**

PFA Lined Duplex Stainless Steel CD4MCu

#### **OPERATOR**

- Bare Stem
- Lever Locking Handle
- 02 Manual Gear

**BODY LINER** 

P PFA

X Other

- 03 **Double Acting Pneumatic Actuator**
- Fail Open Pneumatic Actuator
- Fail Closed Pneumatic Actuator
- Electric Actuator 06 Hydraulic Actuator

**OPTIONS** 

S Solenoid Valve Filter Regulator W/ Gauge

M Manual Override

For additional options and materials, contact your NIBCO salesperson.

Visit our website for the most current information.



#### DIRECT ACTUATOR MOUNTING

The ISO 5211 mounting flange allows the direct mounting of actuators, eliminating costly automation hardware.

#### **SEPARATE BALL AND STEM**

A separate lined ball and stem allows the ball to float. This prevents side loading which creates stem leaks. Some manufacturers use a one-piece ball and stem that fail under high pressure situations. The Series 100 valve design prevents this from occurring.

#### ANSI B16.10 FACE-TO-FACE

Standard take out dimensions allows the Series 100 valve to replace any standard ball, plug, or gate valve.

#### METAL-TO-METAL BODY JOINT

The primary seal is a soft joint between the body halves. In addition to this seal, there is a metal-to-metal body joint that prevents possible leakage from temperature changes or line stresses. Damage to the seal can not be caused by over tightening.

#### SERVICE CONDITIONS

The Series 100 valve can be used in service ranging from full vacuum up to 250 psi.

#### **LOCKED IN LINER**

The Sure Seal PFA liner is locked into machined dovetails and slots in the body halves and cast holes in the ball. This design prevents liner break down and blow out in high pressure or vacuum situations that include high temperature ranges.

#### **PRE-LOADED SEATS**

A true floating ball design does not seal well at low pressure. The Series 100 valve utilizes interference between the ball and the seats, which under low-pressure, results in a tight shut-off.

#### **LIVE LOADED GLAND FLANGE**

The packing is live loaded with Belleville spring washers. It is also externally adjustable so that even with an actuator attached the packing can be easily tightened.

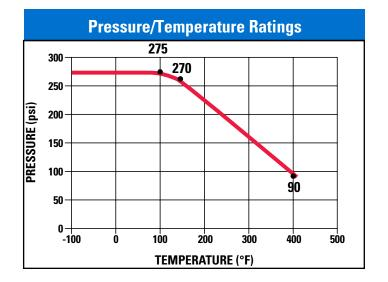
#### **LOCKABLE HAND LEVER**

The Series 100 valve has a lockable hand lever which comes standard. This allows user to lock valve in open or closed position. Sure Seal LBV Series valves can be supplied with an optional hand lever.

Torque Values*							
Valve Size	Torque**	Cv	Approx. Wt. (lbs)				
1"	120	55	14				
1.5"	167	215	22				
2"	298	290	32				
3"	723	672	61				
4"	1212	1410	107				
6"	1809	2990	160				



When sizing actuator, multiply torque values by 1.25 safety factor.



### **Quality Assurance**

NIBCO Sure Seal Full Port Lined Ball Valves are strictly produced under a company-committed, statistical quality assurance process to assure defect-free products that are delivered to our customers on time. All valves are manufactured utilizing the latest computer-aided production methods and molding technology, guaranteeing control of the manufacturing process and reduction of rework. Each valve is individually tested in accordance with the EN558-1/T5 and API 598 specifications and is spark tested with 30,000 volts to assure lining integrity. Each valve is individually designed and tested using applicable standards as a minimum requirement. A PMI process is performed on all critical components allowing total identification. Valves are also subject to visual and dimensional examinations as well as functional tests. Upon successfully completing all testing, each valve is assigned a stainless steel serial numbered identification plate that quickly identifies the valve and assures complete traceability. Mill Test Certificates are available upon request.

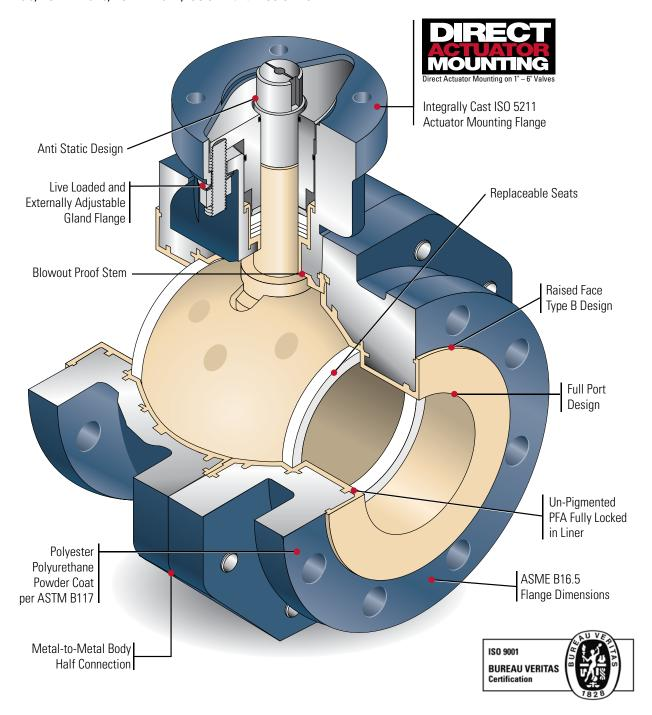
Visit our website for the most current information.

<sup>\*\*</sup>Torque values are in Inch-Pounds.

## NIBCO®Sure Seal® Full Port Series Lined Ball Valves

#### **DESIGN CRITERIA**

All NIBCO Sure Seal Series 100 Full Port Lined Ball Valves conform to the following specifications: ASME B16.5, ASME B16.10, ASME B16.42, ISO 5211 and MSS SP-25.





NIBCO INC.

WORLD HEADQUARTERS

WEB: www.nibco.com

1516 MIDDLEBURY STREET ELKHART, IN 46516-4740 USA DOMESTIC CUSTOMER SERVICE PHONE: 800.234.0227 FAX: 800.234.0557 TECHNICAL SERVICE
PHONE: 888.446.4226
FAX: 888.336.4226

INTERNATIONAL OFFICE
PHONE: +1/574.295.3327
FAX: +1/574.295.3455