## Fisher<sup>®</sup> Optimized Antisurge Control Valves

High reliability to meet world-class production demands







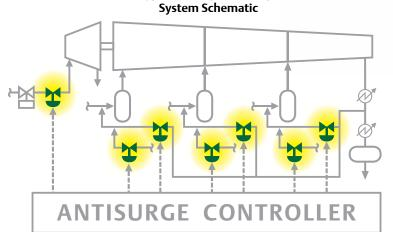
## Fisher<sup>®</sup> Optimized Antisurge Control Valves

The right choice for high reliability, fine control, fast stroking, and easy tuning of your most critical application.

**F**inally a robust, high-performance antisurge valve that can be easily implemented and serviced in the field. A valve engineered from the ground up to meet the specific needs of compressor antisurge applications requiring the ultimate in control valve reliability.

Gone are the days of complicated actuation systems requiring factoryauthorized personnel to tune and commission. The Fisher® optimized antisurge valve from Emerson makes short work of valve tuning, saving you money during commissioning. It also pays back your original investment many times over during the life of the equipment with superior dynamic performance.

We understand how to integrate antisurge control valve components the valve, actuator, FIELDVUE<sup>™</sup> digital valve controller, and associated instruments—into an effective design, thanks to more than 130 years of process control experience. That's why you'll find the Fisher optimized antisurge valve to be **best-in-class for reliability, control, and commissioning.** 



**Typical 3-Stage Antisurge** 



Antisurge System High performance antisurge valve actuation will help you get the most from sophisticated antisurge controllers.



#### **Rigorous Factory Testing**

Your compressor antisurge application is no place for uncertainty. With the Fisher optimized antisurge valve and the Fisher FGS 4L11 test you have proof of performance. The FGS 4L11 test validates the valve's static performance, dynamic performance, and servo robustness. Find out more from your Emerson sales contact.

## **High Reliability**


Components within the Fisher optimized antisurge valve were selected with high reliability in mind.

The FIELDVUE digital valve controller features a rugged I/P converter, a robust pneumatic relay, and potted electronics to protect it from harsh plant environments.

Dual certified as intrinsically safe and explosion proof, the FIELDVUE digital valve controller also satisfies the requirements of the European ATEX directive. Its enclosure meets NEMA 4X and IEC 60529 IP66 criteria.

You can feel confident that FIELDVUE hardware and software are proven. The FIELDVUE digital valve controller is used in critical applications in which reliability is paramount, such as safety instrumented systems.


# **Cushioned Actuator** Mechanical air cushions within the high-speed actuator cylinder provide controlled deceleration to help protect actuator and valve components. A check valve provides full speed performance when the valve is moving away from the travel stop.





No Sliding Parts to Wear

Non-contact feedback technology in the FIELDVUE digital valve controller eliminates the potentiometer and has no sliding parts to wear. A magnet array and Hall Effect sensor are used to detect valve position. The heavy-duty mounting is designed for the harshest environments.



**Robust Instrument Mounting** 

Designed to withstand vibration associated with compressor piping systems, the FIELDVUE digital valve controller mounting bracket features an integral antirotator and heavy duty gussets. All mounting parts are stainless steel, easily accessible, and facilitate remote mounting of the instrument.

#### A Case-In-Point

Arabian Petrochemical Company's (Petrokemya, a SABIC affiliate) ethylene plant experienced capacity issues with its main compressor antisurge valves—the most critical valves in the facility.

The existing valves were undersized for the valve outlet velocity and took a long time to respond. Turbulence,


caused by the difference in gas velocity between the valve outlet and larger downstream piping, contributed to unacceptable noise levels.

Emerson's solution for the plant consisted of five fabricated valve types, each incorporating proven WhisperFlo<sup>™</sup> noise attenuation trim. Elevated pressure drops and high flow rates inherent to antisurge applications warrant advanced noise-control valve trims. WhisperFlo trim protects the compressor and piping system from damaging vibration while providing superior noise reduction. The trim was characterized to match capacity with the complex compressor performance curve. The fabricated valve bodies provided flexibility in meeting the existing face-to-face dimensions.


The valves were equipped with a fast-stroke, antisurge accessory package, which reduced the overall cost of accessories while improving long-term performance. FIELDVUE digital valve controllers provide performance diagnostics and monitoring capabilities for these critical valves.

#### Ready For Any Climate

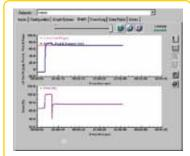
Elastomers within Fisher instruments are designed to withstand temperatures as low as -40°C (-40°F) or as high as 93°C (200°F) while providing excellent resistance to common impurities within plant air. Emerson engineers rely on decades of non-metallic test experience to accurately select elastomers for long-term reliability.



**Reduced Noise and Vibration** WhisperFlo is a multipath, multistage valve trim capable of reducing noise levels by as much as 40 dBA. Flow patterns formed by laser cut discs help ensure repeatable noise attenuation and reduced pipe vibration.



service, without impacting



#### Partial Stroke Testing and On-Seat Diagnostics The FIELDVUE digital valve controller

The FIELDVUE digital valve controller automatically checks the condition of the valve during each partial stroke test. Diagnostics such as valve packing friction, air path leakage, valve sticking, actuator spring rate, and bench set can be collected, viewed, and analyzed using ValveLink" software while the valve remains in service, without impacting the process.

## **Peak Efficiency Lowers Operating Costs**

By moving the compressor's operating point closer to the surge limit line, you can operate more efficiently. This can mean significant reductions in operating costs—as much as \$250,000 USD annually for a relatively small 4,500-horsepower compressor. Larger compressors that are common to liquefied natural gas facilities could see much larger savings.

The faster and more accurately an antisurge valve moves, the more the savings. The Fisher optimized antisurge valve is designed to deliver highperformance actuation and improved control.

The Fisher optimized antisurge valve achieves higher gains, responds better, and has remarkable stability thanks in part to minor loop feedback and other proprietary techniques. Easily customized for critical application requirements, these techniques marry seamlessly with volume boosters to handle nearly any actuator requirements. **Exclusively On Fisher Valves** The FIELDVUE digital valve offers an antisurge-specific tuning capability that is available exclusively on Fisher valves as part of the Fisher Optimized Digital Valve.

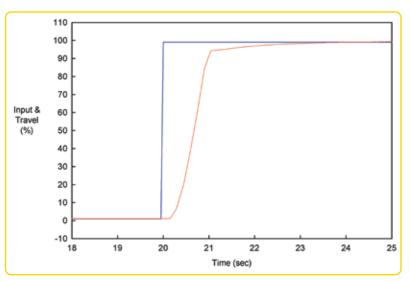






#### Fast Stroke and Controlled Deceleration

In one second, this Fisher optimized antisurge valve reaches the capacity required to protect the compressor. It safely decelerates thanks to a cushioned actuator.



A liquefied natural gas facility needed to replace all of its existing propane and mixed refrigerant compressor antisurge valves. After seeing a demonstration of the Fisher optimized antisurge valve, the plant turned to Emerson who has proven its ability to understand and meet stringent valve performance criteria.

The 25 existing valves were replaced by NPS 12 through NPS 30 Fisher optimized antisurge valves.

 The valves open in less than two seconds, as well as meet stringent closed-loop control criteria.

A Case-In-Point

• The measured linearity is less than 0.75%, and the valves have minimal overshoot in the open and closed directions.

• It often requires about 12 hours to tune a non-Fisher antisurge valve. With its fewer accessories and diagnostic capabilities,

tuning time for a Fisher optimized antisurge valve takes only minutes.

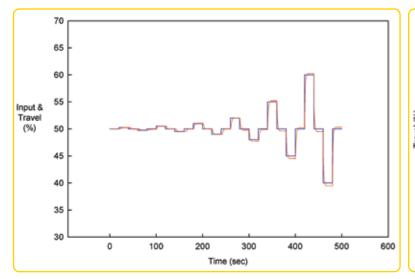
All this adds up to a more reliable antisurge valve solution for protecting compressors and increasing process efficiency.

Fully Balanced Trim The huge balance area of the unique Fisher spoked plug helps the control valve resist pressure pulsations.

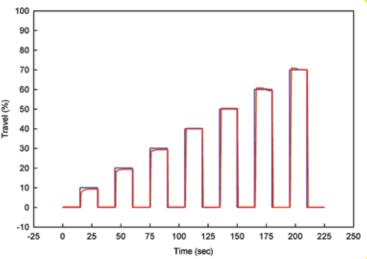


#### **High Resolution**

This Fisher optimized antisurge valve responds to bidirectional step sizes of 0.25% thru 10% accurately and quickly. (Sample results from Fisher factory assurance testing on production equipment.)



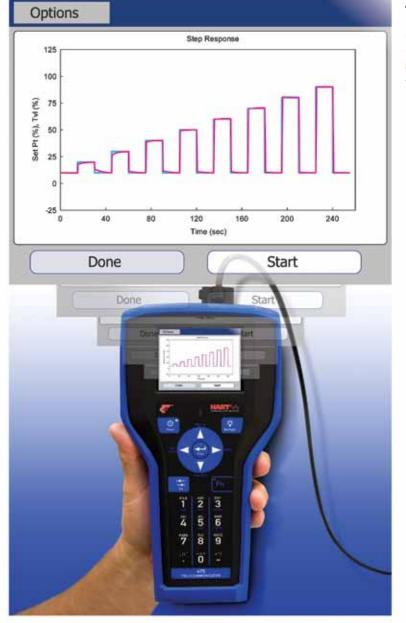
Negligible Overshoot Overshoot is negligible for small and large steps. (Sample results from Fisher factory assurance testing on production equipment.)



## **Reduce Commissioning Time and Lower Costs**

Factory expertise is not required to tune the Fisher optimized antisurge valve. A technician may simply use ValveLink software's performance tuner or the Stabilize/Optimize feature with real-time graphics (shown far right). Configuration and tuning can also be performed remotely by operators as process requirements change.

Avoid the high cost of running separate power and signal wiring by using the Fisher optimized antisurge valve. Its FIELDVUE digital valve controller uses twowire 4 to 20 mA loop power.



#### Advanced, Local Tuning

Tune your Fisher optimized antisurge valve using ValveLink Mobile software. You can monitor the valve response and quickly adjust gains to optimize performance. (Large step test study shown in ValveLink Mobile software.)

#### Simple Setup

The setup wizard within ValveLink software guides the technician through three simple dialog screens for the Fisher optimized antisurge valve. (Setup wizard shown in ValveLink software.)

| Fisher Controls | 1              |
|-----------------|----------------|
| 585CLS          | Ŧ              |
| 10              | Y              |
| E.              |                |
|                 |                |
| 85%             |                |
|                 | [585CLS<br>[10 |

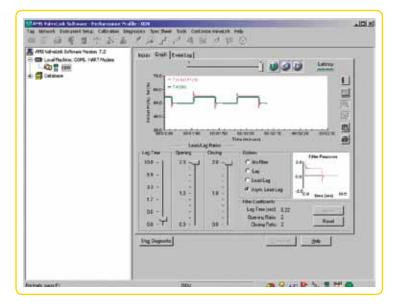


#### 2625 Volume Booster

The Fisher 2625 volume booster integrates seamlessly with the FIELDVUE digital valve controller and ValveLink software for robust, high performance tuning.

#### Lead-Lag Remote Tuning with Simple Setup Wizard

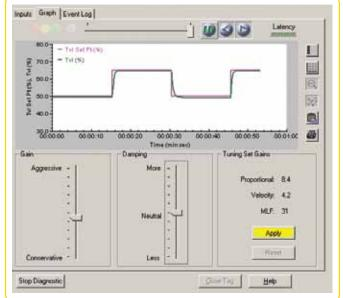
The lead-lag filter in the FIELDVUE digital valve controller can be used to improve the response to small amplitude steps by overdriving the set point. Asymmetric adjustments allow the response to be set independently in the opening and closing directions. Integrated, real-time graphics allow adjustments to be done remotely.





#### Stabilize/Optimize Feature

It is easy for anyone to get full control of the Fisher optimized antisurge valve without disturbing operations using the Stabilize/Optimize feature.



## SS-263 Volume Booster

Today's process plants require larger control valves than ever before. This increase in valve size has stretched traditional volume boosters to their limit. The SS-263 volume booster brings the field-proven performance of the 2625 volume booster to a whole new breed of large-scale control valves.

The rock-solid reputation of the 2625 volume booster was designed specifically for use on control valves with the feature set and dynamic response required to integrate seamlessly with the FIELDVUE digital valve controller.

Easy to Repair Modular construction of the trim allows for easy field maintenance of all wear components.

High Vibration Applications Booster body designed with integrated high-vibration mounting options to handle the most severe applications.

Desirable Failure Mode Control valve continues to work in the event of a booster diaphragm or spring failure.

#### **Enhanced Throttling Control**

High-performance trim package allows the SS-263 to seamlessly integrate with the FIELDVUE digital valve controller to maintain precise throttling performance. The SS-263 volume booster carries on this tradition on a grand scale. With three times the capacity of the 2625 volume booster, accessory mountings can be greatly simplified and the angle body style results in a cleaner, more compact package.

The rugged design features of the 2625 volume booster have been preserved while material selection has been improved. The post-guided poppet valve design eliminates problematic spool valves and continues to work even in the presence of instrument air contaminants such as sand, rust, oil, and desiccants.

Modular trim components improve field maintenance and optional high vibration mountings ready the SS-263 volume booster for the most severe applications.

#### Noise Attenuation Three-stage exhaust

trim greatly reduces noise levels.

#### High Capacity

Delivers three times as much air as a 2625 volume booster to simplify accessory mounting on large actuators.

#### **Bubble Tight Shutoff**

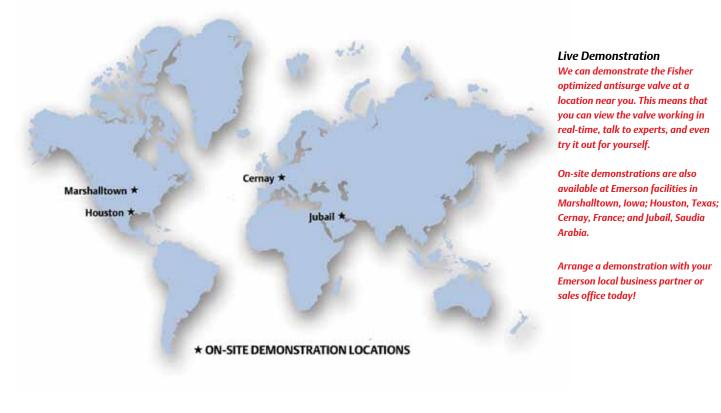
Soft seat construction ensures the control valve maintains its desired fail position upon loss of plant air.

#### High Cycle Life

Low-stress springs and rolling, convoluted diaphragms provide the durability to attain 1 million-plus cycles. Simplified Tubing Manifold-style body provides additional air connections to simplify and ruggedize the instrument tubing for high vibration service.

## Whatever Your Needs, Wherever You Are

Worldwide service is of real value to every purchaser of a Fisher optimized antisurge valve. Emerson has qualified, factory trained personnel in all parts of the world ready to help with startup as well as service and repair. Contact your Emerson local business partner or sales office location for more information or to make a purchase. Their highly skilled and experienced applications personnel are ready to help you take advantage of the many benefits of the Fisher optimized antisurge valve. For more severe service solutions, see us at www.FisherSevereService.com



© 2004, 2012 Fisher Controls International LLC. All rights reserved.

Fisher, FIELDVUE, WhisperFlo, ValveLink, and PlantWeb are marks owned by one of the companies in the Emerson Process Management business unit of Emerson Electric Co. Emerson Process Management, Emerson, and the Emerson logo are trademarks and service marks of Emerson Electric Co. All other marks are the property of their respective owners.

The contents of this publication are presented for informational purposes only, and while every effort has been made to ensure their accuracy they are not to be construed as warranties or guarantees, express or implied, regarding the products or services described herein or their use or applicability. All sales are governed by our terms and conditions, which are available upon request. We reserve the right to modify or improve the designs or specifications of such products at any time without notice. Neither Emerson, Emerson Process Management, nor any of their affiliated entities assumes responsibility for the selection, use, or maintenance of any product. Responsibility for proper selection, use, and maintenance of any product remains solely with the purchaser and end user.

#### **Emerson Process Management** Marshalltown, Iowa 50158 USA

Sorocaba, 18087 Brazil Chatham, Kent ME4 4QZ UK Dubai, United Arab Emirates Singapore 128461 Singapore www.EmersonProcess.com/Fisher



