Fan/Damper Actuators with Optional FoundationTM fieldbus Communications

- Combines the power and reliability of the Hagan Pneumatic Drive with the accuracy and features of the Fisher DVC5000/6000 Digital Valve Controller
- Integral I/P: FOUNDATION[™] fieldbus input or 4-20mA HART® input
- Reliable, closed loop positioning
- Double acting piston no vanes
- Optional "fail-in-place" upon loss of plant air
- Manual operator
- ValveLink Diagnostics/AMS
- Suitable for hazardous area service; explosion-proof, flameproof or intrinsically safe

Product description

Hagan Pneumatic Power Positioners have defined the standard of excellence in fan and damper actuation for more than 70 years.

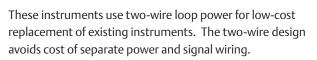
These actuators convert the linear motion from a pneumatic piston into an 80° rotation of a drive arm. With few moving parts, the pneumatic power positioner remains the simplest, most reliable and most cost-effective method of actuation. Torque ranges are offered from 400 ft-lbs to 4,600 ft.-lbs.

The PowerVUE design uses the same rugged Hagan actuator and frame construction, combined with the accuracy and reliability of the Fisher FieldVUE DVC5000/6000 Digital Valve Controller.

The DVC5000 controller, using the HART or FOUNDATION fieldbus communications protocols, gives easy access to information that is critical to process operation.

The controller uses feedback from the actuator travel position to diagnose not only the instrument, but the actuator as well.

The information from the DVC5000/6000 can be integrated into control systems or be received for a single loop.



Self-diagnostic capabilities allow you to check fan/damper actuator performance in place. You can compare the present signature (load, friction, etc.) against stored signatures to discover performance changes before they cause problems.

Field maintenance of these instruments is easy. Repair consists of quick replacement of a single master module without disconnecting wires or tubing. Troubleshooting of the master module is fast and easy in the instrument shop.

Applications

Fan/Damper actuation for:

- Utilities
- Steel mills
- Refineries
- Pulp and paper
- Wastewater (aeration blowers)









Theory of operation

Traditional positioners use a mechanical force/balance concept, whereby a pneumatic input signal forces a diaphragm down, actuating a valve which ports air into one side of a piston and vents the other side. A feedback spring provides a counterbalancing force as the actuator approaches setpoint.

Mechanical positioners have worked well for many years, but are subject to sticking as mechanical components become soiled, resulting in a situation where the actuator "hunts" for the proper position. The process variable is always above or below setpoint, providing poor control that costs significant money and causes excessive wear on the actuator/linkage/ dampers system.

The FieldVUE DVC5000/6000 Digital Valve Controller directly receives a 4-20 mA or fieldbus input signal. An independent feedback transducer provides an actuator position input, ensuring that the PowerVUE drive always moves to the setpoint demanded by the control system. Fieldbus versions of the DVC5000/6000 also offer PID loop control capability.

Options

Air Lock - mechanically locks the drive in place upon the loss of plant air.

Manual Operator - handwheel/lever arm permits manual adjustment of drive.

Limit Switches - proof of position for purge/lightoff conditions may be accomplished by traditional mechanical microswitches.

Electric Position Transmitter - provides a 4-20 mA feedback signal representing actuator position. (HART versions only.)

Digital communications

4-20mA HART versions:

All operator information for setup and diagnostics is transmitted digitally via HART communications. A Rosemount 375 Hand-held or similar communicator may be used or a laptop computer with ValveLink Software. Emerson's AMS offers the ValveLink software as an optional "snap-on" application. Instruments may be accessed individually or multiplexed through an "interchange" unit, providing continuous access to any number of Emerson's instruments.

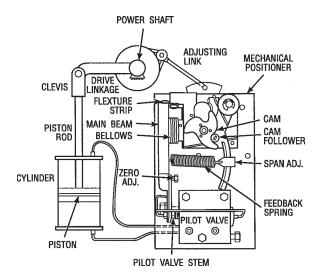
FOUNDATION fieldbus versions:

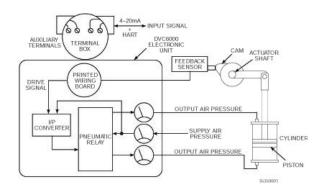
All operator interface is via the host computer console.

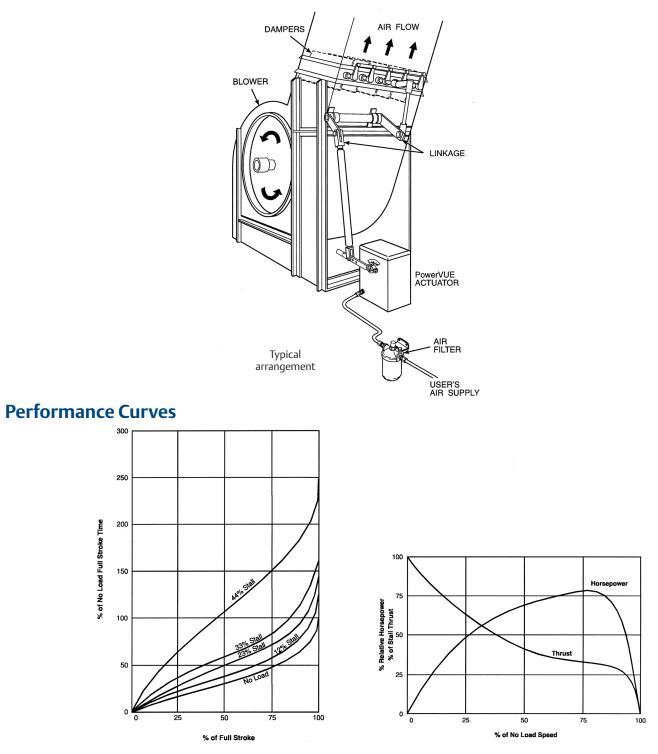
A hand-held device is available.

Valvelink advanced diagnostics

In addition to the standard features, advanced diagnostic features provide additional capabilities to diagnose problems with the DVC5000, the actuator, and even in the damper/linkage systems. Actuator can be tested as it is put into service, and this data compared to an "as found" condition after years in service. Maintenance can be scheduled based upon actual need vs. traditional "time in service" criteria.







Set of characteristic curves for a typical air-operated power cylinder. Piston displacement and time are plotted for suddenly applied full-range positioning inputs to the cylinder. The linear sections of the curves correspond to steady speed. A typical cylinder-thrust vs. speed characteristic. The curve of relative horsepower output is also shown.

Note: Stall torques are specified for all models. Emerson recommends that a 60% factor be applied to ensure fast control response. Rosemount Analytical power positioners are not recommended for reversing loads or heavy mass loads.

4 X 5 torque type floor mounted features, accessories and options



Features

- Digitally-controlled positioner system with HART® or FOUNDATION™ fieldbus communications
- Repeatability better than ±0.5%
- Direct 4-20 mA signal input integral I/P
- Characterizable
- Reverse or direct acting
- Standard rotation counterclockwise

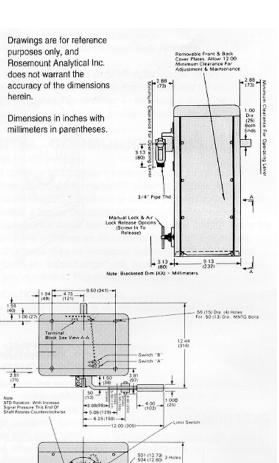
Accessories

Clevis and pin are included P/N Air filter/regulator included P/N

P/N 174469 P/N 4505C21G03

Options

- Mechanical air lock upon loss of plant air supply
- 4-20 mA position feedback signal 4-20 mA HART versions only
- Manual lock
- Limit switches
- Minimum limit stop



7.00

2.75 (70) For Cover Removal

nder Equalizing Valve Pera Valve For Manual Operation

4 X 5 torque type floor mounted specifications¹

Specifications¹

Actuator

Repeatability ±0.5% of full stroke or better

No load full stroke time 3 sec.

Stall torque 400 ft.-lbs. (542 N • m) with 100 psig (689 kPa gage) air supply

Maximum friction load 50% of control torque.

Maximum weight load 140 ft.-lbs. (189 N • m)

Maximum allowable cylinder air pressure 100 psig (689 kPa gage)

Power air consumption 10 scfm steady state.

Stroke length 5 in. (127 mm), 80° rotation.

Physical characteristics

Weight 80 lbs. (36 kg) typical

Air supply and signal air input fittings 1/4 inch NPT female connections

Environmental requirements actuator

Ambient temperature Without heater: 40° to 122°F (4,44° to 50°C), 140°F (60°C) with increased maintenance

With heater

-10° to 122°F (-23,3° to 50°C) 140°F (60°C) with increased maintenance

Relative humidity Operable up to 100% RH

Electronics

See DVC5000/6000 specifications

Pneumatic

Operating air supply pressure 45 to 100 psig (310 to 689 kPa gage)

Recommended air supply pressure 100 psig (689 kPa gage)

Electrical Optional heater power consumption 150 watts

Signal requirements

Control signal inputs 4-20 mA signal with HART® or FOUNDATION™ fieldbus

¹ Specifications are subject to change without notification. Our policy is one of continuous improvement, and we reserve the right to change specifications.

PVD 405 PowerVUE Drive – 4 x 5 Torque Type Floor Mount

Model	Product Description	
PVD 405	PowerVUE Drive – 4 x 5 Torque Type Floor Mount	
Basic Assembly Ty	/pe and Connection Material	
01	Standard brass assembly	
02	Manual lock brass assembly	
03	Mechanical air lock brass assembly	
04	Standard stainless assembly	
05	Manual lock stainless assembly	
06	Mechanical air lock stainless assembly	
Digital Valve Cont	roller	
00	None	
01	HART®	
02	Fieldbus with basic control suite	
03	Fieldbus without basic control suite	
04	Other DVC style selected	
Limit Switches		
01	None	
02	2 Std. limit switch – SPDT	
EPT		
01	None	
02	Digital EPT and 2 limit contacts (HART®versions only)	
Heater Option		
01	None	
02	Heater/thermostat 115V 150 watt (not for use in hazardous areas)	
Option Notes		
General Notes	PowerVUE Drive – 4 x 5 Torque Type Floor Mount 43/95 kg/lb shipping weight Base price includes air filter-regulator. Style 4505C21G03, clevis style 174469 and IB-102-204	
Level 2	Option: 00 Digital Valve Controller (DVC 5000/6000) may be supplied by others but no performance guarantees for accuracy or speed of responses are provided. Warranty for DVC 5000/6000 will be the responsibility o the provider	
Level 2	Option: 02, 03 DVC 5000 Options: flameproof cable gland: 1/2" NPT (aluminum), EExd IIC; cable entry adaptor (brass): 1/2" NPT M20 x 1.5 ISO, 1/2" NPT, PG 13.5	
Level 2	Option: 03 Order as separate line item from addendum price list	
Level 2	Option: 03 Standard arrangement calls for Model DVC 5020F-216, certified to FM as intrinsically safe and Division II. Other certifications available. Advanced diagnostics provided.	
Level 2	Option: 01 Standard arrangement calls for Model DVC 5020-116G60, certified to FM as intrinsically safe and Division II. Other certifications available. Advanced diagnostics provided	
Level 2	Option: 02 Standard arrangement calls for Model DVC 5020F-216, certified to FM as intrinsically safe and Division II. Other certifications available. Advanced diagnostics provided	
Level 4	Option: 02 Utilizes Moore Industries Site Programmable HART Alarm. Default configuration: 1 analog output representing actuator travel; 3 customer selectable position contacts; 1 contact for field device failure Moore HART SPA may be configured in an intrinsically safe arrangement through an IS barrier	
Accessories		
1101588-002ENG	Tag SS (engraved)	

6 X 10 torque type floor mounted features, accessories and options



Dimensions in inches with millimeters in parentheses.

Features

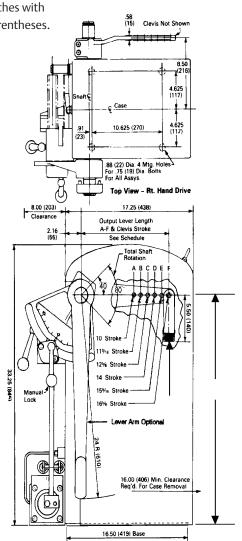
- Digitally-controlled positioner system with HART® or FOUNDATION™ fieldbus communications
- Repeatability better than ±0.5%
- Direct 4-20 mA signal input integral I/P
- Characterizable
- Reverse or direct acting
- Standard rotation counterclockwise

Accessories

Clevis and pin are includedP/N 274472Air filter/regulator includedP/N 274472

Options

- Mechanical air lock upon loss of plant air supply
- 4-20 mA position feedback signal 4-20 mA HART versions only
- Heater and thermostat
- Limit switches
- Manual operator



Drawings are for reference purposes only and Emerson does not warrant the accuracy of the dimensions herein.

Side View

PVD 610

PowerVUE Drive – 6 x 10 Torque Type Floor Mount

Model	Product Description	
PVD 610	PowerVUE Drive – 6 x 10 Torque Type Floor Mount	
Assembly Type & Cor	nnection Material	
01	Manual lock, brass fittings, polymer tubing assembly	
02	Manual and mechanical air lock, brass fittings, polymer tubing assembly	
03	Manual lock, SS fittings, SS tubing assembly	
04	Manual lock and mechanical air lock, SS fittings, SS tubing assembly	
DVC 6000 Controller	Style	
00	None required	
01	HART®	
02	Fieldbus with basic control suite	
03	Fieldbus without basic control suite	
04	Other DVC style selected	
Limit Switches and P	osition Retransmission	
01	No limit switches	
02	2 mechanical limit switches SPDT	
03	Digital electronic position transmitter & 2 limit contacts, HART [®] version only	
Heater		
01	None	
02	Heater/Therostat 115 VAC 150 watt (not for use in hazardous area)	
Option Notes		
General Notes	PowerVue Drive – 6 x 10 Torque Type Floor Mount 125/275 kg/lb shipping weight Base price includes air filter-regulator. Style 4505C21G03, clevis style 174469 and IB-102-204	
Level 2	Option: 04 Designate other DVC 6000 model number as a note on order.	
Level 2	Option: 00 Digital Valve Controller (DVC 6000) may be supplied by others but no performance guarantees for accuracy or speed of responses are provided. Warranty for DVC 6000 will be the responsibility of the provider.	
Level 2	Option: 02, 03 DVC 6000 Options: flameproof cable gland: 1/2" NPT (aluminum), EExd IIC; cable entry adaptor (brass): 1/2" NPT M20 x 1.5 ISO, 1/2" NPT, PG 13.5	
Level 2	Option: 03 order as separate line item from addendum price list.	
Level 2	Option: 02 Standard arrangement calls for Model FSDVC6020F-105/G160B/CSA, certified to CSA as intrinsically safe and Division II. Other certifications available. Advanced diagnostics provided.	
Level 2	Option: 01 Standard arrangement calls for Model FSDVC6030F-107/G160B/CSA, certified to CSA as intrinsically safe and Division II. Other certifications available. HC HART communications. Advanced Diagnostics option available for additional price.	
Accessories		
1101588-002ENG	Tag SS (engraved)	

PVD814

PowerVUE Drive – 8 x 14 Torque Type Floor Mount

Model	Product Description		
PVD814	PowerVUE Drive – 8 x 14 Torque Type Floor Mount		
Assembly Type &	Connection Material		
01	Standard brass assembly		
02	Standard stainless assembly		
03	Mechanical air lock brass assembly		
04	Mechanical air lock stainless assembly		
Digital Valve Controller			
00	None		
01	HART®		
02	Fieldbus with basic control suite		
03	Fieldbus without basic control suite		
04	Other DVC style selected		
Limit Switches			
01	None		
02	2 Std. limit switch – SPDT		
Electronic Positio	n Transmitter		
01	None		
02	Digital electronic position transmitter & 2 limit contacts (HART® versions only)		
Heater Optionr			
01	None		
02	Heater/thermostat 115VAC 150 watt (not for use in hazardous areas)		
Option Notes			
General Notes	PowerVue Drive – 8 x 14 Torque Type Floor Mount 249/550 kg/lb shipping weight Base price includes air filter-regulator. Style 4505C21G03, clevis style 174469 and IB-102-204		
Level 2	Option: 04 Designate other DVC 5000 model number as a note on order.		
Level 2	Option: 00 Digital Valve Controller (DVC 5000/6000) may be supplied by others but no performance guarantees for accuracy or speed of responses are provided. Warranty for DVC 5000/6000 will be the responsibility of the provider.		
Level 2	Option: 02, 03 DVC 5000 Options: flameproof cable gland: 1/2" NPT (aluminum), EExd IIC; cable entry adaptor (brass): 1/2" NPT M20 x 1.5 ISO, 1/2" NPT, PG 13.5		
Level 2	Option: 03 order as separate line item from addendum price list.		
Level 2	Option: 01 Standard arrangement calls for Model DVC5020-116G60, certified to FM as intrinsically safe and Division II. Other certifications available. Advanced diagnostics provided.		
Level 2	Option: 02 Standard arrangement calls for Model DVC5020F-216, certified to FM as intrinsically safe and Division II. Other certifications available. HC HART communications. Advanced diagnostics provided.		
Level 4	Option: 02 Utilizes Moore Industries Site Programmable HART Alarm. Default configuration: 1 analog output representing actuator travel; 3 customer selectable position contacts; 1 contact for field device failure. Moore HART SPA may be configured in an intrinsically safe arrangement through an IS barrier. DVC 5000 Options: flameproof cable gland: 1/2" NPT (aluminum), EExd IIC; cable entry adaptor (brass): 1/2" NPT M20 x 1.5 ISO, 1/2" NPT, PG 13.5		
Accessories			
1101588-002ENG	Tag SS (engraved)		

DVC6000 series Specifications¹

Available configurations

DVC6010 Sliding stem applications

DVC6020 Rotary applications and long-stroke sliding-stem applications

DVC6030 Quarter-turn rotary applications

Input signal¹

Analog Input Signal 4-20 mA dc, nominal; split ranging available

Minimum Voltage Available at Instrument Terminals 11 VDC for analog control (see instrument instruction manual for details)

Minimum Control Current 4.0 mA

Minimum Current without Microprocessor Restart 3.5 mA

Maximum Voltage 30 VDC

Overcurrent Protection Input circuitry limits current to prevent internal damage

Reverse Polarity Protection No damage occurs from reversal of loop output

Output signal¹

Ranges Pneumatic signal as required by the actuator, up to 95% of supply pressure

Minimum Span 6 psig (0.4 bar)

Maximum Span 140 psig (9.5 bar)

Action Double, single direct, and single reverse

Supply pressure

Minimum and Recommended 5 psig (0.3 bar) higher than maximum actuator requirements

Maximum

150 psig (10.2 bar) or maximum pressure rating of the actuator, whichever is lower

Steady-state air consumption^{1 2 3}

At 20 psig (1.4 bar) supply pressure Less than 11 scfh (0.3 normal m3/hr.)

At 100 psig (6.9 bar) supply pressure Less than 45 scfh (1.2 normal m3/hr.)

Xi Temp. limits as measured inside the electronics housing -20° to 70°C (-4° to 158°F)

Maximum output capacity^{2 3}

At 20 psig (1.4 bar) supply pressure 465 scfh (12.5 normal m3/hr.)

At 100 psig (6.9 bar) supply pressure 1570 scfh (42.1 normal m3/hr.)

Independent linearity¹

±0.5% of output span

Electrical classification

Hazardous Area FM, CSA, CENELEC Other approvals are pending from certifying agencies

Electrical Housing Designed to meet NEMA 4X, IEC 529 IP 65

Connections

Supply Pressure 1/4-inch NPT female and integral pad for mounting 67 CFR regulator

Output Pressure 1/4-inch NPT female

Tubing 3/8-inch metal, recommended

Vent (pipe-away) 1/4-inch NPT female

Electrical 1/2-inch NPT female conduit connection, M20 adaptor optional

DVC6000 series Specifications¹ continued

Operating ambient temperature limits (standard)

-40° to 85°C (-40° to 185°F)

Construction materials

Housing, module base and terminal box ANSI B360.0 low copper aluminum alloy

Cover Valox

Elastomers Nitrile (standard), or Fluorelastomer (optional)

Stem travel

DVC6010 0 to 102 mm (8-1/8 inches) maximum 0 to 19 mm (3/4 inches) minimum

DVC6020

0 to 22 inches

Shaft rotation (DVC6020 and DVC6030)

0 to 90 degrees maximum.

Mounting

Designed for direct actuator mounting. For weatherproof housing capability, the instrument must be mounted upright to allow the vent to drain.

Weight

3.5 kg (7.7 lbs.)

Options

Supply and output pressure gauges or tire valves Integrally mounted filter regulator

¹ These terms are defined in ISA Standard S51.1-1979

² Normal m3/hr. – Normal cubic meters per hour at 0°C and 1.01325 bar, absolute; Scfh-Standard cubic feet per hour at 80°F and 14.7 psia

³ Values at 1.4 bar (20 psig) based on a single-acting relay; values at 6.8 bar (100 psig) based on double-acting relay.



Emerson Process Management has satisfied all obligations coming from the European legislation to harmonize the product requirements in Europe. The PowerVUE actuator is a subcomponent of an actuating system, including user-provided items such as linkages, bearings, and dampers. The user must ensure that the entire actuating system is in conformity with the provisions of the European Machinery Directive EC Machinery Directive 89/392/EEC, as amended by directive 91/368/EEC and Directive 93/44/EEC.

PowerVue field retrofit kits for existing hagan power positioners

Description

An existing Hagan torque-type power positioner can be retrofitted with the PowerVUE system in a few hours.

The PowerVUE system eliminates most maintenance requirements associated with mechanical "force balance" positioning systems, based on pilot valves.

The Hagan PowerVUE retrofit package includes all mounting brackets, hardware, and pneumatic tubing needed to upgrade an existing Hagan Pneumatic Power Positioner. No drilling or tapping of holes is required. (The positioning system mounts directly to the frame, eliminating the need for connecting linkages.)

Note: Retrofit kits are not offered for the Hagan thrust-type units, or the Econotorque Models.

Features

- Digitally-controlled positioner system
- Factory designed mounting
- Direct 4-20 mA signal input integral I/P
- Characterizable
- Air lock upon loss of plant air supply
- Reverse or direct acting
- ValveLink diagnostics

Options

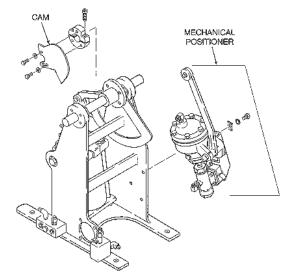
- 4-20 mA position feedback signal
- 2 position limit contacts available

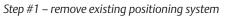
Field Retrofit Kits are available for the 4 x 5 and 8 x 14 torque-type models:

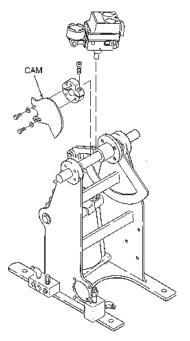
PP405TR	4" x 5"	Cylinder
452167	8" x 14"	Cylinder
457696	8" x 14"	Cylinder
452593	8" x 14"	Cylinder
443700	8" x 14"	Cylinder
457031	8" x 14"	Cylinder

Ease of retrofit









Step #2 – install PowerVue DVC5000 components

PVD 468R

PowerVUE Drive – Retrofit Kit 4x5 or 8x14

Model	Product Description	
PVD 468R	PowerVUE Drive – Retrofit Kit 4x5 or 8x14	
Model		
00	4x5	
01	8x14	
03	6x10	
Digital Valve Co	ntroller	
00	None required	
01	HART®	
02	FieldBus with basic control suite	
03	FieldBus without basic control suite	
04	Other DVC style selected, see addendum	
Electronic Positi	on Transmitter	
00	None required	
01	Digital electronic position transmitter & 2 limit contacts, HART® version only (4)	
Option Notes		
General Notes	PowerVue Drive – Retrofit Kit 4x5 or 8x14 "Base price includes air filter/regular style: 4505C21G03; clevis style: 174469 Instruction manual IB 102-204.	
	"Performance specifications may vary from the published specifications, depending on the age of the existing Hagan fan/damper actuator and the quality of the DVC 5000/6000 installation. Setup and calibration of DVC 5000 is responsibility of others. Fairchild reversing relay is included with or without selection of DVC 5000."	
Level 1	Option: 02 Some drilling and tapping required. Existing covers may be modified in the field or a precut back cover can be selected, P/N 4851B28G01.	
Level 2	Option: 04 Designate other DVC 5020/6020 model number as a note on order.	
Level 2	Option: 00 Digital Valve Control (DVC 5000/6000) may be supplied by others, but no performance guarantees for accuracy or speed of response are provided. Warranty for DVC 5000/6000 will be the responsibility of the provider. Tubing is provided, but is not precut or preformed.	
Level 2	Option: 02, 03 DVC 5000 Options: flameproof cable gland: 1/2" NPT (aluminum), EExd IIC, cable entry adaptor (brass): 1/2" NPT M20 x 1.5 ISO, 1/2" NPT, PG 13.5.	
Level 2	Option: 03 Order as separate line item from addendum price list.	
Level 2	Option: 01 Standard arrangement calls for Model DVC5020-116G60, certified to FM as intrinsically safe, and Division II. Other certifications available. Advanced diagnostics provided.	
Level 2	Option: 02 Standard arrangement calls for model DVC5020F-216, certified to FM as intrinsically safe, and Division II. Other certifications available. Advanced diagnostics provided.	
Option Notes		
1101588-002ENG	Tag SS (engraved)	

http://www.EmersonProcess.com

http://www.analyticexpert.com

http://twitter.com/RAIhome.com

Rosemount Analytical

Headquarters & Liquid Analytical 2400 Barranca Parkway Irvine, CA 92606 United States Phone: 1.800.854.8257 Fax: 1.949.474.7250

Rosemount Analytical – Latin America

Emerson Process Management Analytical Division 111000 Brittmoore Park Drive Houston, TX 77041 Phone: 1.713.467.6000 Fax 1.713.827.3329

Rosemount Analytical

Gas Chromatographs & Service Center 5650 Brittmoore Road Houston, Texas 77041 United States Phone: 1.866.422.3683 Fax: 1.713.827.3865

Rosemount Analytical - Europe

Emerson Process Management Services Ltd. Analytical Division Blegistrasse 21 PO Box 1046 CH 6341 Baar Switzerland Phone: 41.41.768.6111 Fax: 41.41.761.8740

© 2011 Emerson Process Management. All rights reserved.

The Emerson logo is a trademark and service mark of Emerson Electric Co. Brand name is a mark of one of the Emerson Process Management family of companies. All other marks are the property of their respective owners.

The contents of this publication are presented for information purposes only, and while effort has been made to ensure their accuracy, they are not to be construed as warranties or quarantees, express or implied, regarding the products or services described herein or their use or applicability. All sales are governed by our terms and conditions, which are available on request. We reserve the right to modify or improve the designs or specifications of our products at any time without notice.



Scan this QR code to open the Model 6888 product information web page.



Rosemount Analytical

Process Gas & Combustion Center 6565-P Davis Industrial Pkwy Solon, OH 44139 United States Phone: 1.800.433.6076 Fax: 1.440.914.1262

Rosemount Analytical – Asia Pacific

Emerson Process Management Analytical Division Asia Pacific Private Ltd. 1 Pandan Crescent Singapore 128461 Republic of Singapore Phone: 65.6.777.8211 Fax: 65.6.777.0947

