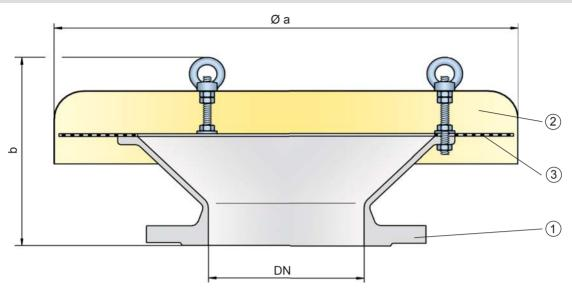
# Vent Cap, End-of-Line

## **PROTEGO® EH/0S**



#### **Function and Description**

The PROTEGO® EH/0S vent cap allows vessels which are not pressurized to vent. This device prevents rain and dirt entering the vent line. The PROTEGO® EH/0S vent cap is not flame transmission proof. It is often used in combination with detonation flame arresters, when those are used in vent lines, installed at a position which creates a long run up distance from the end of the vent line to prevent endurance burning. The PROTEGO® EH/0S will then be installed at the end of that vent line to prevent particles or rain from entering the line.

The vent cap PROTEGO<sup>®</sup> EH/0S main components are a housing (1), a weather hood (2) and a protection screen (3). The device is equipped with a fixed weather hood out of metal. The protection screen prevents particles or rain from entering the line.

#### **Special Features and Advantages**

- vent cap provides protection against environmental impact (harsh weather conditions, bird nests, etc.)
- · cost effective device
- · almost maintenance free
- · certified flow performance curves

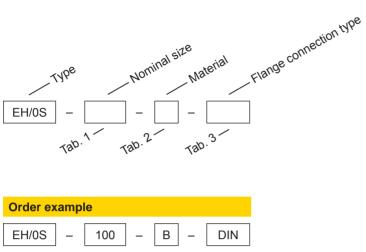
#### **Design Types and Specification**

Vent cap, basic design	EH/0S
Special designs available on request	

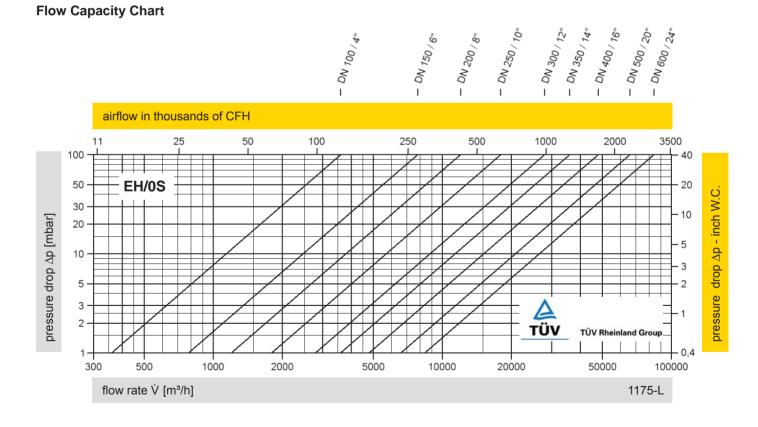
Tab	Table 1: Dimensions Dimensions in mm / inches								
To s	To select the nominal size (DN), please use the flow capacity chart on the following page								
DN	100 / 4"	150 / 6"	200 / 8"	250 / 10"	300 / 12"	350 / 14"	400 / 16"	500 / 20"	600 / 24"
a	295 / 11.61	550 / 21.65	550 / 21.65	600 / 23.62	600 / 23.62	600 / 23.62	650 / 25.59	800 / 31.50	1000 / 39.37
b	230 / 9.06	240 / 9.45	240 / 9.45	325 / 12.80	320 / 12.60	335 / 13.19	370 / 14.57	385 / 15.16	520 / 20.47

Table 2: Material selection						
Design	A	В				
Housing	Steel	Stainless Steel	Special materials upon request			
Weather hood	Stainless Steel	Stainless Steel				

Table 3: Flange connection type		
EN 1092-1, Form B1 or DIN 2501, Form C, PN 16; from DN 200 PN 10	EN or DIN	other types upon request
ANSI 150 lbs RFSF	ANSI	other types upon request



Materials and chemical resistance: See Vol. 1 "Technical Fundamentals"



The flow capacity chart has been determined with a calibrated and TÜV certified flow capacity test rig. Volume flow  $\dot{V}$  in [m<sup>3</sup>/h] and CFH refer to the standard reference conditions of air ISO 6358 (20°C, 1bar). Conversion to other densities and temperatures refer to Vol. 1: "Technical Fundamentals".



for safety and environment

### KA / 2 / 0511 / GB